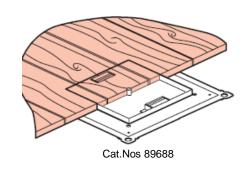
# La legrand<sup>®</sup>

# 87045 LIMOGES Cedex

Phone : 05 55 06 87 87 - Fax : 05 55 06 88 88

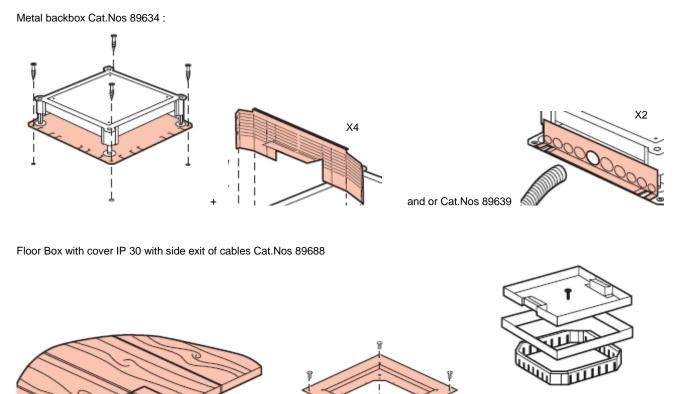
# IP30 floor Box wooden floors

Number(s): 89683/84/88 et 89634/39



CONTENTS	PAGES
1.Range	1
2.Backboxes installation	2à7
3.Technical characteristics	8à9
4.Material characteristics	9

#### 1 RANGE.



Updated : 25/05/2020

х3

#### Number(s): 89683/84/88 et 89634/39

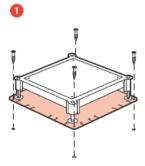
#### **2 BACKBOXES INSTALLATION**

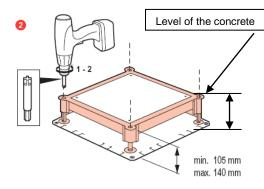
Metal backbox Cat.Nos 89634 : Useful for heavy duty & water resistant floor boxes Cat.Nos 89688

The metal backbox is delivered with 4 sides for floor trunking & one accessory for screwing. Cat.Nos 89639 : set of 2 adaptors for conduit Ø 16, 20 et 25

1- Fixing of the backbox on the floor

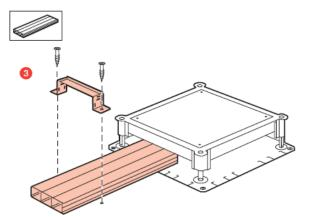
 $\ensuremath{\text{2-}}$  Height adjustment of the backbox at the level of the concretes



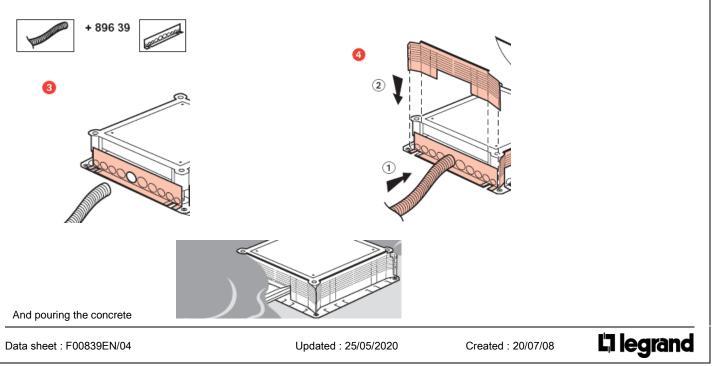


3- Installation of floor ductings or conduits

Adaptors for floor ducting (delivered with backboxes)



or (Cat.Nos 89639 : set of 2 adaptors for conduit Ø 16, 20 et 25)

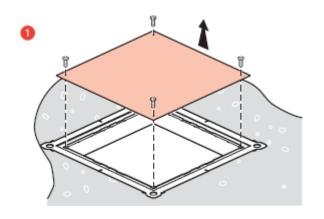


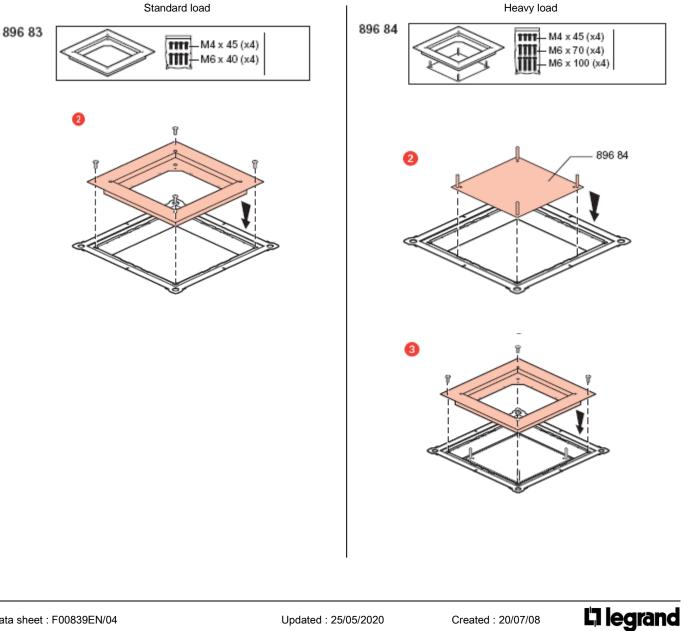
Number(s): 89683/84/88 et 89634/39

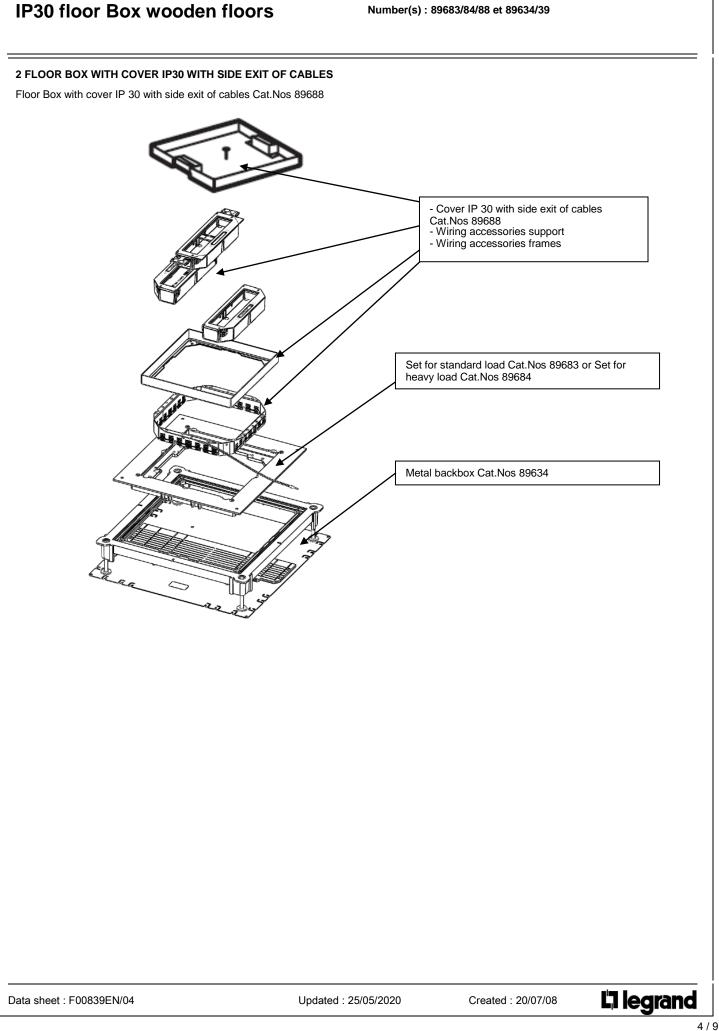
#### **2 COVER SUPPORT INSTALLATION**

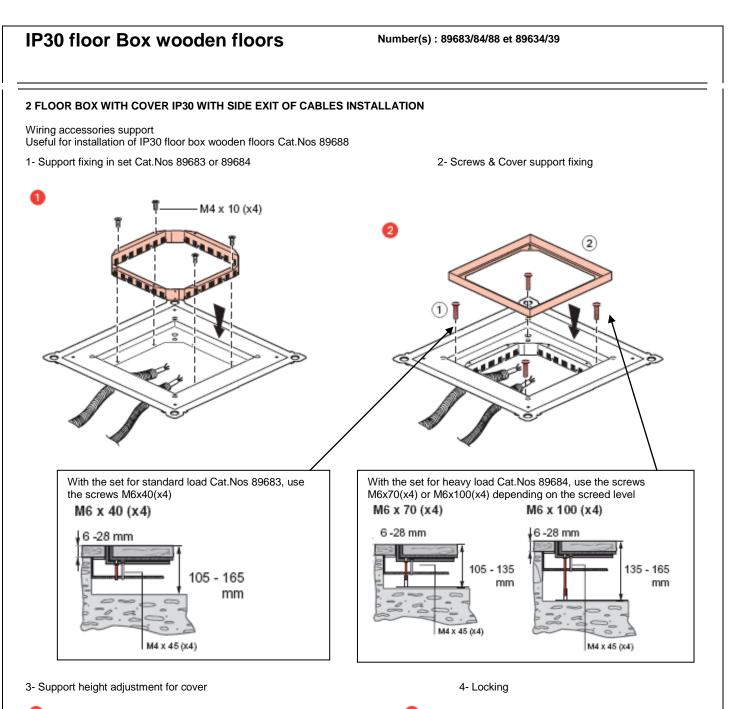
Useful for IP30 floor box wooden floors Cat.Nos 89688

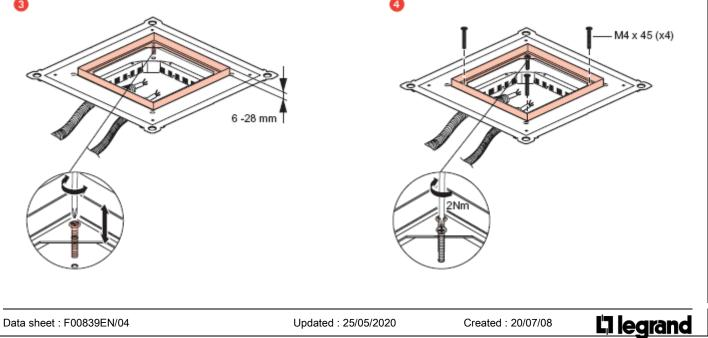
- Set for standard load Cat.Nos 89683
- Set for heavy load Cat.Nos 89684









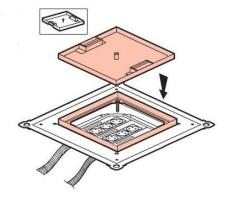


#### Number(s): 89683/84/88 et 89634/39

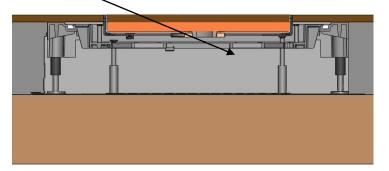
#### 2 FLOOR BOX WITH COVER IP30 WITH SIDE EXIT OF CABLES

Floor Box with cover IP 30 with side exit of cables Cat.Nos 89688

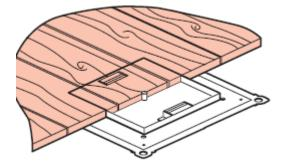
1- Cover installation



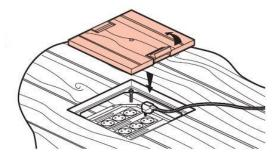
2- Before fitting coating, adjustment of the level of the inside of the cover with the help of the glue (depth of the glue = difference between the coating thickness and the cover height)



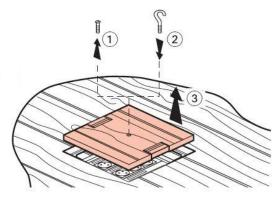
3- Fitting the tiles



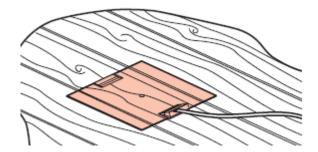
5- Insertion and connection of the cable



4- Installation of screw or hook



6- Repositioning of the cover



Updated : 25/05/2020

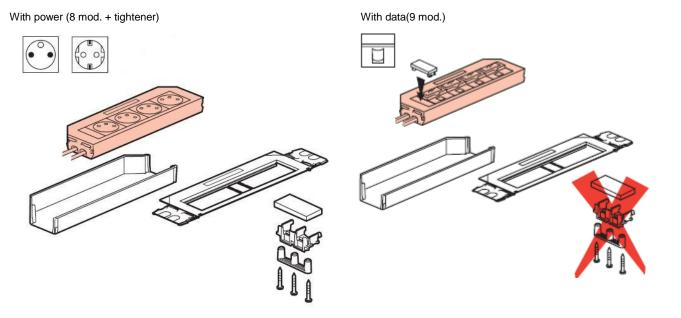


Number(s): 89683/84/88 et 89634/39

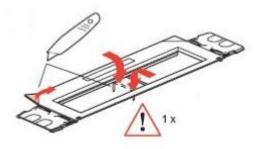
#### 2 WIRING ACCESSORIES FRAMES INSTALLATION

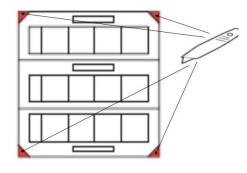
Wiring accessories frames

Useful for installation of IP30 floor box wooden floors Cat.Nos 89688

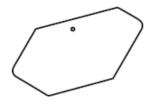


Wiring accessories frames in an IP30 floor box wooden floors, look at hereunder drawing.

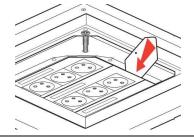




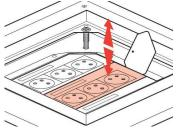
The wiring accessories frames are delivered with a card allowing the installation and the removing of the frames in the bottom of the floor box.



Insertion of the card for installation of the wiring accessories frames



Insertion of the card to remove the wiring accessories frames



Data sheet : F00839EN/04

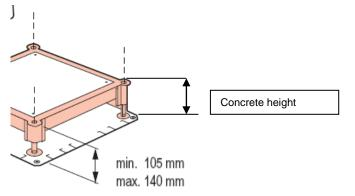
Updated : 25/05/2020

Created : 20/07/08

L'ilegra

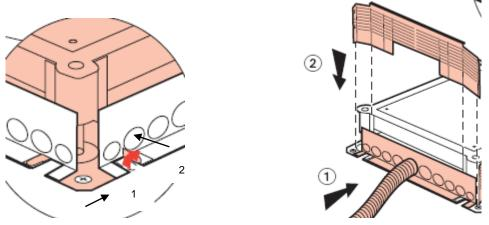
#### **3 TECHNICAL CHARACTERISTICS**

Metal backbox including 4 sides for floor trunking & one accessory for height adjustment. Cat.Nos 89639: set of 2 adaptors for conduit Ø 16, 20 et 25



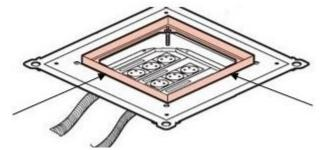
The backbox is adjustable in neight, its height has to be the same as the concrete

For fixing adaptors for conduits in the bottom of the backbox, look at hereunder drawing)



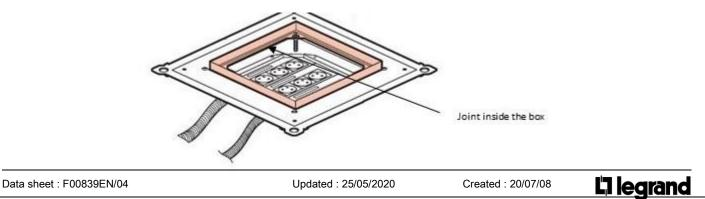
#### Important:

Before the installation of the final coating, make a joint around the support lid for a good sealing.



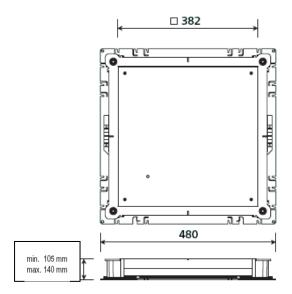
Concerning the installation of tiing, leave 5 mm all around the support lid to make a joint there.

The interior of floor box does not have to receive waste/dust during the installation of equipment as before the installation of the lid (this guaranteeing the effectiveness of the joint inside the box)



#### **3 TECHNICAL CHARACTERISTICS**

Dimensions (for support & cover):



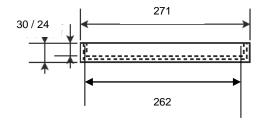
Index of protection (IP)

IP30 with cover closed, plugs no connected, wiring accessories frames IP24

Installation principe :

In order to install wiring accessories, it is necessary to adjust the backbox at the level concrete of 105mm.

Dimension in mm of the cover of floor boxes Cat.Nos 89688 :



#### **4 MATERIAL CHARACTERISTICS.**

Covers : Stainnless steel 304L Backboxes : Galvanized steel+ Zamac Wiring accessories frames: polypropylene