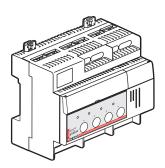
# **La legrand**®

#### 87045 LIMOGES Cedex Telephone: (+33) 05 55 06 87 87 - Fax: (+33) 05 55 06 88 88

# ON/OFF lighting controller - 4 outputs



## 1. USE

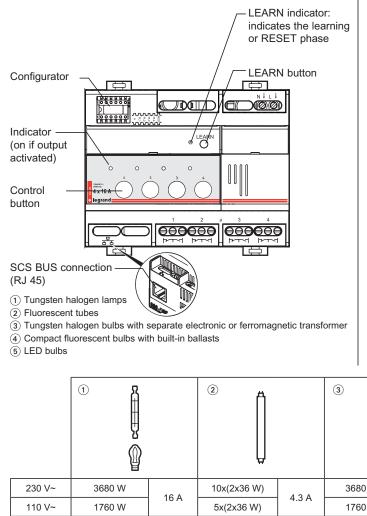
This device is a power unit used for managing lighting loads.

The load(s) can be controlled locally either manually or by SCS commands associated with it (them). They can also be controlled automatically by digital detectors.

The use of SCS commands and digital detectors requires an SCS power supply and an addressing module\* to be wired on the  $\frac{P_{\rm L}}{2}$  BUS.

\* The addressing module is not necessary if the installation is equipped with the software packs.

# 2. TECHNICAL FEATURES



Catalogue number(s): 026 02

#### **CONTENTS**

1. Use	
2. Technical features1	
3. Overall dimensions	
4. Connection	
5. Parameter setting	
6. Maintenance	
7. Standards	

Page

#### 2. TECHNICAL FEATURES (continued)

Number of supply terminal blocks	1				
Number of load terminal blocks	4				
Connection terminals					
Terminal types	screw				
Terminal capacity	2 x 2.5 mm <sup>2</sup>				
Type of contact	normally open monostable relay				
Number of RJ 45	1				
Mains voltage	100-240 V~				
Frequency	50/60 Hz				
Location category	Internal				
Degree of protection					
Penetration by solid and liquid matter Impact resistance	IP20 (installation in an enclosure) IK04				
Number of modules	6				
Usage temperature	-5°C to +45°C				
Storage temperature	-20°C to +70°C				
No load power consumption	0.8 W				
Weight	237 g				

	① ₽ ₽ ₽ ₽ ₽ ₽ ₽ ₽ ₽ ₽ ₽ ₽ ₽ ₽ ₽ ₽ ₽ ₽ ₽		<sup>(2)</sup>		3		۹ پ		s ۲	
230 V~	3680 W	10.4	10x(2x36 W)	4.3 A 3680 VA 1760 VA	3680 VA	16 A	1150 VA	- 5 A	1 x 500 VA	2.1 A
110 V~	1760 W	16 A	5x(2x36 W)		1760 VA		550 VA		1 x 250 VA	

Technical data sheet: F01136EN/00

Updated on:

Created on: 29/11/2010

CONTENTS

1/3

# ON/OFF lighting controller - 4 outputs

#### Catalogue number(s): 026 02

## 2. TECHNICAL FEATURES (continued)

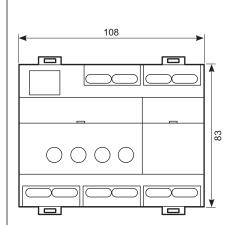
#### <sub>금무</sub> BUS wiring:

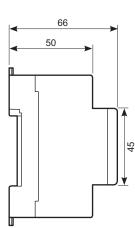
RJ 45 cord or cable or BUS/SCS cable to be fitted with RJ 45 connector ( $\frac{1}{2}$  500 m max. cord or BUS/SCS cable between the power supply and the furthest product)

#### Peripherals compatible with the offer:

- Digital detectors: infrared, ultrasound or dual technology
- Pushbutton lighting controls
- Switch multifunction controls
- Scenario management

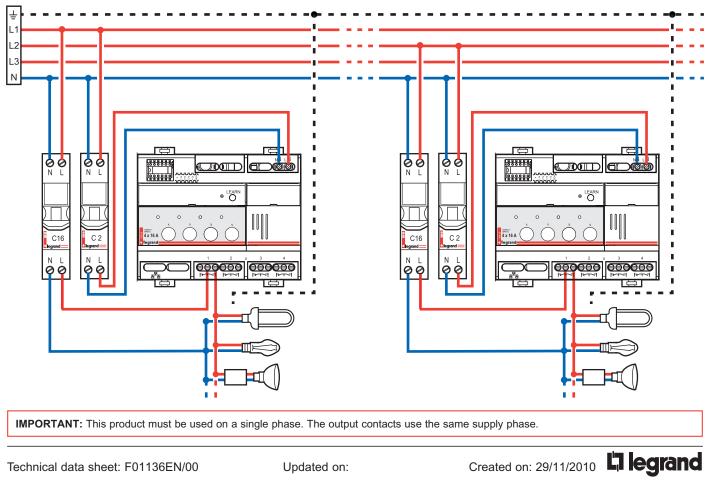
### 3. OVERALL DIMENSIONS





### 4. CONNECTION

All the wiring must be carried out with the mains power off.



# ON/OFF lighting controller - 4 outputs

#### 5. PARAMETER SETTING

Configuration of the product in a system:

- Manual, using the Push and Learn method
- Virtual, via software packs
- Physical, via configurators

Consult the relevant technical data sheets for detailed parameter setting of digital detectors that are compatible with the offer

Note:

All technical information is available at

www.legrandoc.com

## 6. MAINTENANCE

Do not use: acetone, tar-removing cleaning agents or trichloroethylene.

Maintenance with the following products: - Hexane (En 60669-1)

- Methylated spirit
- Soapy water
- Diluted ammonia
- Bleach diluted to 10%Window-cleaning products

ATTENTION: An initial test is required for the use of other special maintenance products.

## 7. STANDARDS

Directive: CE

Installation standards: NFC 15-100

Product standards: IEC 60669-2-1

Environmental standards:

- EU Directive 2002/96/EC:
- WEEE (Waste Electrical and Electronic Equipment) - EU Directive 2002/95/EC:
- RoHS (Restriction of Hazardous Substances)
- Regulations: ERP (public buildings) ERT (workplace buildings) IGH (high-rise buildings)

Technical data sheet: F01136EN/00

Updated on: