

# LED Transformers LED Transformer 120W 24V 220-240V

## **Product description**

Philips full-electronic constant voltage LED Transformers are designed to operate 24VDC LED solutions used in general applications such as refrigerated display lighting, retail display lighting and linear accent lighting. They are specifically designed to ensure the highest performance with maximum robustness combined with a long lifetime.

#### **Benefits**

- SELV operating voltages, ensuring safety even if wiring or LED boards become damaged
- Energy savings through high efficiency
- Ultimate robustness, offering peace of mind and lower maintenance costs
- Easy to design-in and install
- Long lifetime
- Best EMC performance

#### **Features**

- Independent use for Insulation Class II application
- Global approbations and certifications
- Stable output voltage
- Wide ambient temperature range
- Protection against overpower and overvoltage
- Output short-circuit shutdown feature
  with automatic restart

# Applications

Retail display lighting, linear accent lighting and refrigerated display lighting

- Shelf lighting
- Cove lighting
- Facade accent lighting
- Coolers and freezers

## **Electrical input data**

Specification item	Value	Unit	Condition	
Rated input voltage range	220 240	Vac	Performance	
Rated input voltage range	198 264	Vac	Operational safety	
Rated input frequency	50 60	Hz	Performance	
Rated input frequency	45 66	Hz	Operational safety	
Rated input current	0.60	A	230Vac, @ rated output power	
Rated input power	135	W	230Vac, @ rated output power	
Power factor	0.98		230Vac, @ rated output power.	
Total harmonic distortion	10	%	230Vac, @ rated output power.	
Efficiency (typ)	88	%	230Vac, @ rated output power.	

## **Electrical output data**

Specification item	Value	Unit	Condition
Regulation method	Constant Voltage		Rated output voltage = 24VDC
Output voltage range	22.8 25.2	Vdc	
Output current range	0.1 5.0	Adc	
Output voltage ripple	< 300	mV <sub>pp</sub>	
Rated output power	120	W	
Line regulation	< 1	%	
Load regulation	< 3	%	
Turn-on delay	≤ 1	S	
Output voltage rise time	≤ 30	ms	
Hold-up time	≥ 10	ms	

## Logistical data

Specification item	Value
Product name	LED Transformer 120W 24V 220-240V
Order code	6947939102020
Logistic code 12NC	9137 100 32567
Pieces per box	20

# Wiring & Connections

Specification item	Value	Unit	Condition
Input wire cross-section	0.75 2.5 / 18 14	mm <sup>2</sup> / AWG	Solid and stranded wire
Input cable diameter	3.3 8	mm	
Input wire strip length	6 7	mm	
Output wire cross-section	0.5 2.5 * / 20 14 *	mm <sup>2</sup> / AWG	Solid wire, 300mm length
Output cable diameter	2 5	mm	
Output wire strip length	6 7	mm	
Strain relief screw max. torque	0.5	Nm	
Connector screw max. torque	0.5	Nm	
Maximum output cable length	1.0	m	CISPR15: between driver and LED module



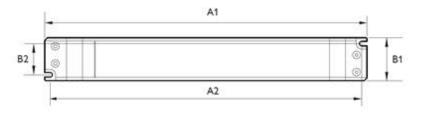
\*: Shown values apply to independent application. For CCC compliance: minimum wire cross section =0.75mm<sup>2</sup>

#### Insulation

Insulation	Mains	LED
Mains		SELV (double)
LED	SELV (double)	

#### **Dimensions and weight**

Specification item	Value	Unit	Condition
Length (A1)	300	mm	
Width (B1)	40	mm	
Height (C1)	30	mm	
Fixing hole distance (A2)	290	mm	Fixing hole diameter: 4.2 mm
Fixing hole distance (B2)	29	mm	
Weight	455	gram	





## **Dimensions in mm**

Туре	A1	A2	B1	B2	C1
LED Transformer 120W 24VDC	300	290	40	29	30

#### **Operational temperatures and humidity**

Specification item	Value	Unit	Condition
Driver ambient temperature	-20 +45	°C	At rated output power. Higher ambient temperature allowed as long as Tcase-max is not exceeded.
Tcase-min	-20	°C	
Tcase-max	+90	°C	Max. steady-state Tcase
Tcase-life	-20 +80	°C	For rated driver lifetime
Maximum housing temperature	110	°C	In case of failure
Relative humidity	10 90	%	Non-condensing
Ingress Protection *	IP20		
Noise and hum	≤ 20	dB	

\*: The LED Transformer is primarily intended for independent use. It must not be exposed including but not limited to snow, water and ice or any other chemical agent which may have an adverse affect on driver operation and performance. Exposure may lead to driver failure. It is the luminaire manufacturer's / installer's responsibity to prevent exposure.

#### Storage temperature and humidity

Specification item	Value	Unit	Condition
Ambient temperature	-20 +80	°C	
Relative humidity	5 95	%	Non-condensing

Lifetime

Specification item	Value	Unit	Condition
Rated driver lifetime	50,000	hours	Tcase ≤ Tcase-life. Maximum failures = 10%. See graph.

# Features

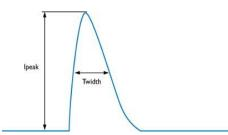
Specification item	Value	Remark	Condition
Open load protection	Yes		U <sub>out</sub> (open circuit) = 25.2V max.
Short-circuit protection	Yes		Hiccup mode, automatic recovering
Overpower protection	Yes		Automatic recovering
Overheating protection	No		
Hot wiring	Yes		
Suitable insulation class applications	II		Per IEC60598

## **Certificates and standards**

Specification item	Value
Approval marks	CE / ENEC / CB / F / CCC / RCM / IS / MM / 110 / Double-insulated / Independent

## Inrush current

Specification item	Value	Unit	Condition
Inrush current I <sub>peak</sub> (typ)	35	A	Input voltage 240Vac
Inrush current T <sub>width</sub> (typ)	320	μs	Input voltage 240Vac, measured at 50% Ipeak
Max. recommended number of drivers	12	pcs	MCB 16A B type, mains impedance 200m $\Omega$ + 400 $\mu$ H

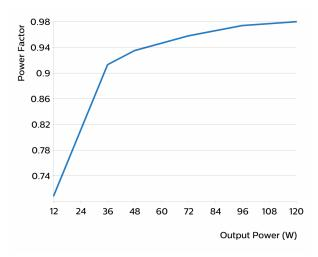


МСВ	Rating	Relative number of drivers *
В	6A	37%
В	10A	63%
В	13A	81%
В	16A	100%
В	20A	125%
В	25A	156%
С	6A	63%
С	10A	104%
С	13A	135%
C C C C	16A	170%
С	20A	208%
С	25A	260%
D	6A	125%
D	10A	104%
D	13A	135%
D	16A	170%
D	20A	208%

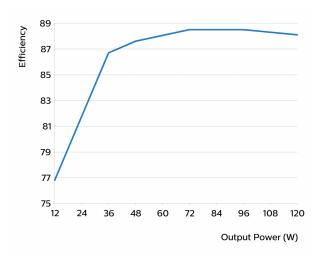
\* : please check that cable cross sectional area corresponds with MCB rating and type

## Surge immunity

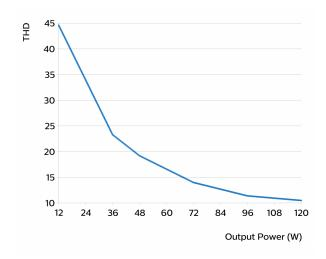
Specification item	Value	Unit	Condition		
Mains surge immunity (diff. mode)	1 / 0.5	kV / kA	L-N, acc. IEC61000-4-5. 2 Ohm, 1.2/50us, 8/20us		

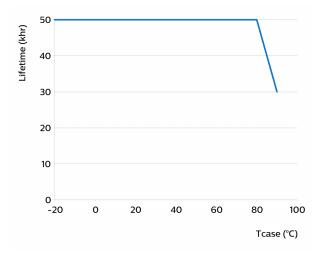


# Efficiency versus output power



## THD versus output power







©2021 Signify Holding, IBRS 10461, 5600 VB, NL. All rights reserved. UK importer address: Signify Commercial UK Limited, 3, Guildford Business Park, GU2 8XG

The information provided herein is subject to change without notice. Signify does not give any representation or warranty as to the accuracy or completeness of the information included herein and shall not be liable for any action in reliance thereon. The information presented in this document is not intended as any commercial offer and does not form part of any quotation or contract, unless otherwise agreed by Signify.

Philips and the Philips Shield Emblem are registered trademarks of Koninklijke Philips N.V. All other trademarks are owned by Signify Holding or their respective owners. Date of release: April 7, 2021 v3

www.philips.com/oem